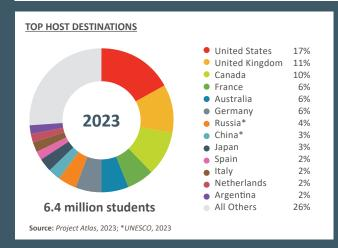
## **Global Mobility Trends**





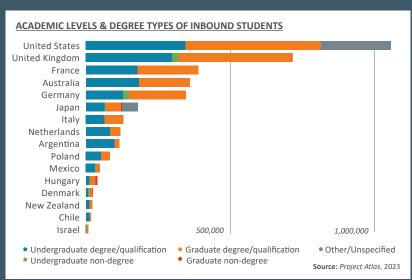
In 2021, the total number of globally mobile international students at the tertiary level remained consistent at **6.4 million**.

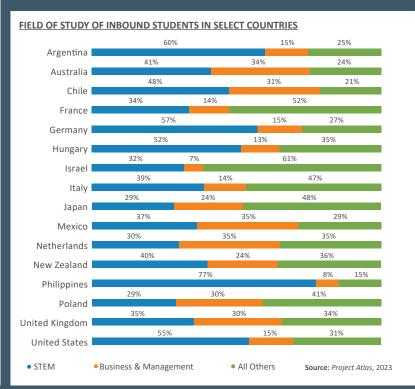
Source: UNESCO, 2023



## **INBOUND STUDENTS IN SELECT COUNTRIES**

	2022 Release	2023 Release	% Change					
United States	948,519	1,057,188	11.5%					
United Kingdom	633,910	718,085	13.3%					
Canada	552,580	660,230	19.5%					
France	364,756	392,630	7.6%					
Australia	363,859	361,247	-0.7%					
Germany	324,729	349,438	7.6%					
Russia*	262,416	282,922	7.8%					
China*	221,653	210,903	-4.8%					
Japan	201,877	181,741	-10.0%					
Spain	91,558	135,478	48.0%					
Italy	125,470	132,521	5.6%					
Netherlands	115,068	122,287	6.3%					
Argentina	108,180	117,820	8.9%					
Poland	84,689	85,897	1.4%					
Mexico	51,659	53,801	4.1%					
Hungary	N/A	41,730	N/A					
Sweden	33,298	39,806	19.5%					
Denmark	25,366	27,391	8.0%					
Philippines	22,247	24,520	10.2%					
New Zealand	29,790	24,515	-17.7%					
Norway	22,540	24,154	7.2%					
Chile	18,993	19,998	5.3%					
Israel	8,389	10,029	19.5%					
Source: Project Atlas, 2022 & 2023; *UNESCO 2023								

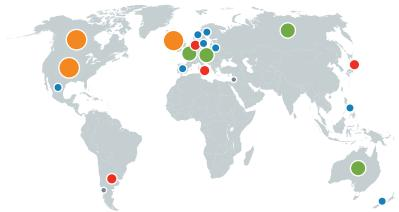




# INTERNATIONAL STUDENTS AS PERCENTAGE OF TOTAL HIGHER EDUCATION



### LEADING PLACES OF ORIGIN OF INTERNATIONAL STUDENTS BY HOST COUNTRY



<b>UNITED STATES</b>		<b>UNITED KINGDOM</b>		CANADA		FRANCE			
China	289,526	China	158,335	India	290,330	Morocco	46,371		
India	268,923	India	121,815	China	80,370	Algeria	31,032		
South Korea	43,847	Nigeria	45,370	Philippines	23,060	China	27,479		
Canada	27,876	United States	29,425	France	22,925	Italy	19,185		
Vietnam	21,900	Pakistan	21,745	Nigeria	19,180	Senegal	15,264		
AUSTR	ALIA	GERM	ANY	JAP <i>A</i>	AN	SPAII	V		
China	140,111	China	40,055	China	85,762	France	17,849		
India	55,750	India	33,753	Vietnam	28,848	Italy	15,846		
Nepal	34,013	Syria	16,712	Nepal	13,757	Germany	8,873		
Vietnam	14,224	Austria	14,601	South Korea	13,073	Colombia	7,977		
Indonesia	9,999	Turkey	12,616	Indonesia	4,709	United States	7,308		
ITALY		<b>NETHERLANDS</b>		<b>ARGENTINA</b>		<b>POLAND</b>			
China	15,872	Germany	22,775	Brazil	14,069	Ukraine	47,960		
Romania	11,873	Italy	7,633	Peru	13,801	Belarus	11,947		
Albania	8,758	Romania	6,717	Colombia	12,794	Zimbabwe	3,605		
Iran	7,741	China	5,610	Bolivia	9,112	Turkey	3,431		
India	6,185	Spain	5,599	Paraguay	8,189	India	2,737		
MEXIC	CO	HUNG	<b>ARY</b>	SWED	DEN	DENMA	ARK		
United States	21,395	Germany	3,341	Germany	4,166	Germany	3,253		
South Americ	a 18,583	Romania	2,869	China	2,302	Norway	2,610		
Latin America	7,196	China	2,481	France	2,276	Spain	1,680		
Europe	1,459	Iran	2,019	India	2,125	Italy	1,535		
Canada	852	Serbia	1,986	Finland	1,951	Poland	1,301		
PHILIPPINES		<b>NEW ZEALAND</b>		CHILE		ISRAEL			
India	17,242	China	10,570	Venezuela	4,870	United States	2,444		
China	4,491	India	3,550	Peru	4,288	India	794		
Nigeria	656	Vietnam	925	Colombia	3,501	China	680		

Total number of international students in host country:

Malaysia

South Korea

192

172

● >500,000 ● 300,000-499,999 ● 100,00-299,999 ● 20,000-99,999 ● <20,000 or not a *Project Atlas* partner

Ecuador

Bolivia

1,633

1,542

850

665

Source: Project Atlas, 2023

638

503

#### **PROJECT ATLAS DATA PARTNERS**

Argentina: Minister of Education of Argentina

Australia: Australian Government Department of

**Education and Training** 

Canada: Canadian Bureau for International

Education

Chile: Ministry of Education, Higher Education

Division

China: China Scholarship Council

**Denmark:** Danish Agency for Higher Education **Finland:** Centre for International Mobility (CIMO)

France: CampusFrance

**Germany:** The German Academic Exchange Service

Hungary: The Tempus Public Foundaion India: Association of Indian Universities Israel: Council for Higher Education

Italy: Uni-Italia

Japan: Japan Student Services Organization

Mexico: National Association of Universities and

**Higher Education Institutions** 

Netherlands: The Dutch Organisation for

Internationalisation in Education

New Zealand: New Zealand Ministry of Education Norway: Norwegian Agency for International Cooperation and Quality Enhancement in Higher Education

Poland: Polish National Agency for Academic

Exchange

Republic of the Philippines: Commission on Higher

Education

Russian Federation: Center for Sociological

Research, Ministry of Education and Science

South Africa: International Education Association of

South Africa

**Spain:** Spanish Service for the Internationalization

of Education

Sweden: Swedish Institute
United Kingdom: British Council

United States: Institute of International Education

## **PROJECT ATLAS RESEARCH PARTNERS**

- African Network for Internationalization of Education
- Center of International Higher Education, Boston College
- Colombia Network for the Internationalization of Higher Education
- International Association of Universities
- Organization for Economic Co-operation and Development
- Southeast Asian Ministers of Education Organization
- Taipei Economic and Cultural Office in New York
- UNESCO Institute for Statistics

PROJECT ATLAS® was launched in 2001 by the INSTITUTE OF INTERNATIONAL EDUCATION. The initiative has been supported by the Ford Foundation, the Bureau of Educational and Cultural Affairs (ECA) of the United States Department of State, IIE, and country partners. The goal of this collaborative global project is to share accurate and timely data on student mobility at the higher education level, addressing the need for improved research comparability of academic mobility data. Project Atlas also helps strengthen data collection capacities worldwide through customized workshops and academic mobility assessment projects. For more on global student mobility data and associated research, please visit the Project Atlas website at https://www.iie.org/research-initiatives/project-atlas/.

Germany

France



Nepal

Thailand

